Model: 125REOZJD

KOHLER POWER SYSTEMS

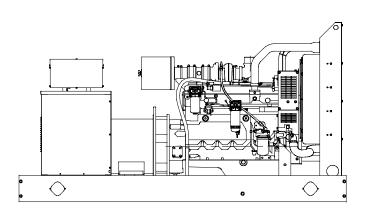
208-600 V

Diesel



Ratings Range

		60 Hz
Standby:	kW	95-130
-	kVA	95-163
Prime:	kW	90-115
	kVΔ	90-144



Generator Set Ratings

				130°C Rise Standby Rating		105°C Prime F	
Alternator	Voltage	Ph	Hz	kW/kVA	Amps	kW/kVA	Amps
	120/208	3	60	125/156	434	110/138	382
	127/220	3	60	125/156	410	110/138	361
	120/240	3	60	125/156	376	110/138	331
4S11	120/240	1	60	95/95	396	90/90	375
4311	139/240	3	60	125/156	376	110/138	331
	220/380	3	60	125/156	237	110/138	209
	277/480	3	60	125/156	188	110/138	165
	347/600	3	60	125/156	150	110/138	132
	120/208	3	60	130/163	451	115/144	399
	127/220	3	60	130/163	426	115/144	377
	120/240	3	60	130/163	391	115/144	346
4010	120/240	1	60	100/100	417	91/91	379
4S13	139/240	3	60	130/163	391	115/144	346
	220/380	3	60	130/163	247	115/144	218
	277/480	3	60	130/163	195	115/144	173
	347/600	3	60	130/163	156	115/144	138

Standard Features

- Kohler Co. provides one-source responsibility for the generating system and accessories.
- The generator set and its components are prototype-tested, factory-built, and production-tested.
- The 60 Hz generator set offers a UL 2200 listing.
- The generator set accepts rated load in one step.
- The 60 Hz generator set meets NFPA 110, Level 1, when equipped with the necessary accessories and installed per NFPA standards.
- The generator set complies with ISO 8528-5, Class G2, requirements for transient performance in all generator set configurations. Select the Decision-Maker [™] 550 controller for improved voltage regulation and ISO 8528-5, Class G3, compliance.
- The 60 Hz generator set engine is certified by the Environmental Protection Agency (EPA) to conform to Tier 3 nonroad emissions regulations.
- A one-year limited warranty covers all systems and components. Two-, five-, and ten-year extended warranties are also available.
- Alternator features:
 - The unique Fast-Response [™] II excitation system delivers excellent voltage response and short circuit capability using a permanent magnet (PM)-excited alternator.
 - The brushless, rotating-field alternator has broadrange reconnectability.
- Other features:
 - Controllers are available for all applications. See controller features inside.
 - The low coolant level shutdown prevents overheating (standard on radiator models only).
 - Integral vibration isolation eliminates the need for under-unit vibration spring isolators.

RATINGS: All three-phase units are rated at 0.8 power factor. All single-phase units are rated at 1.0 power factor. Standby Ratings: Standby ratings apply to installations served by a reliable utility source. The standby rating is applicable to varying loads for the duration of a power outage. There is no overload capability for this rating. Ratings are in accordance with ISO-3046/1, BS 5514, AS 2789, and DIN 6271. Prime Power Ratings: Prime power ratings apply to installations where utility power is unavailable or unreliable. At varying load, the number of generator set operating hours is unlimited. A 10% overload capacity is available for one hour in twelve. Ratings are in accordance with ISO-3046/1, BS 5514, AS 2789, and DIN 6271. For limited running time and base load ratings, consult the factory. Obtain the technical information bulletin (TIB-101) on ratings guidelines for the complete ratings definitions. The generator set numfacture reserves the right to change the design or specifications without notice and without any obligation or liability whatsoever. GENERAL GUIDELINES FOR DERATION: Altitude: Derate 0.5% per 100 m (328 ft.) elevation above 1600 m (5250 ft.). *Temperature*: Derate 1.0% per 10°C (18°F) temperature above 25°C (77°F).

Alternator Specifications

Specifications	Alternator
Manufacturer	Kohler
Туре	4-Pole, Rotating-Field
Exciter type	Brushless, Permanent-Magnet
Leads: quantity, type	12, Reconnectable
Voltage regulator	Solid State, Volts/Hz
Insulation:	NEMA MG1
Material	Class H
Temperature rise	130°C, Standby
Bearing: quantity, type	1, Sealed
Coupling	Flexible Disc
Amortisseur windings	Full
Voltage regulation, no-load to full-load	
Permanent magnet (PM) alternator	±2% Average
550 controller (with 0.5% drift	
due to temperature variation)	3-Phase Sensing, ±0.25%
Unbalanced load capability	100% of Rated Standby Current
One-step load acceptance	100% of Rating
Peak motor starting kVA:	(35% dip for voltages below)
480 V 4S11 (12 lead)	460
480 V 4S13 (12 lead)	515

- NEMA MG1, IEEE, and ANSI standards compliance for temperature rise and motor starting.
- Sustained short-circuit current of up to 300% of the rated current for up to 10 seconds.
- Sustained short-circuit current enabling downstream circuit breakers to trip without collapsing the alternator field.
- Self-ventilated and dripproof construction.
- Vacuum-impregnated windings with fungus-resistant epoxy varnish for dependability and long life.
- Superior voltage waveform from a two-thirds pitch stator and skewed rotor.
- Fast-Response [™] II brushless alternator with brushless exciter for excellent load response.

Application Data

Exhaust

Engine

J			
Engine Specifications		Exhaust System	
Manufacturer	John Deere	Exhaust manifold type	Dry
Engine model	6068HF285	Exhaust flow at rated kW, m ³ /min. (cfm)	31.5 (1112)
Engine type	4-Cycle, Turbocharged, Charge Air-Cooled	Exhaust temperature at rated kW, dry exhaust, °C (°F)	487 (909)
Cylinder arrangement	6 Inline	Maximum allowable back pressure,	
Displacement, L (cu. in.)	6.79 (414)	kPa (in. Hg)	7.5 (2.2)
Bore and stroke, mm (in.)	106 x 127 (4.19 x 5.00)	Exhaust outlet size at engine hookup,	
Compression ratio	17.0:1	(III.)	98 (3.86)
Piston speed, m/min. (ft./min.)	457 (1500)	Engine Electrical	
Main bearings: quantity, type	7, Replaceable Insert	•	
Rated rpm	1800		40)/
Max. power at rated rpm, kWm (BHP)	147 (197)	, , ,	12 Volt/24 Volt
Cylinder head material	6068HF285Ex4-Cycle, Turbocharged, Charge Air-CooledEx6 InlineM6.79 (414)Ex106 x 127 (4.19 x 5.00)Ex17.0:1457 (1500)457 (1500)Ex7, Replaceable InsertEx1800BaP)147 (197)Cast IronForged SteelChromium-Silicon SteelStStainless SteelarJDEC Electronic L16Denso HP3LoadIsochronous±0.25%Fixed		Negative
Crankshaft material			12/24
Valve material:		Ampere rating	65/45
Intake	Chromium-Silicon Steel	Starter motor rated voltage (DC)	12/24
Exhaust		6.79 (414) kPa (in. Hg) 7.5 $x 127$ (4.19 x 5.00)Exhaust outlet size at engine hookup, mm (in.)98 $17.0:1$ Exhaust outlet size at engine hookup, mm (in.)98 457 (1500)Engine Electrical 1800 Engine Electrical System (12/24 Volt*) 1800 Battery charging alternator:12 Vol 147 (197)Ground (negative/positive)NegCast IronVolts (DC)12Forged SteelStarter motor rated voltage (DC)12mium-Silicon SteelStarter, recommended cold cranking amps (CCA):12 VolGuantity, CCA rating eachOne, 644Battery voltage (DC)*12-volt or 24-volt engine electrical systems are available	
		amps (CCA):	12 Volt/24 Volt
Governor: type, make/model		Quantity, CCA rating each	One, 640/Two, 570
Frequency regulation, no-load to full-load		Battery voltage (DC)	12
		ast Iron Volts (DC) 12/2 Ampere rating 65/4 Ampere rating 65/4 Astronometric Steel Starter motor rated voltage (DC) 12/2 Battery, recommended cold cranking amps (CCA): 12/2 Quantity, CCA rating each One, 640/1 Battery voltage (DC) 12 *12-volt or 24-volt engine electrical systems are available.	ıs are available.
Frequency regulation, steady state			
Frequency	Fixed		
Air cleaner type, all models	Dry		

Application Data

Fuel

Fuel System	
Fuel supply line, min. ID, mm (in.)	11.0 (0.44)
Fuel return line, min. ID, mm (in.)	6.0 (0.25)
Max. lift, fuel pump: type, m (ft.)	Mechanical, 1.8 (6.0)
Max. fuel flow, Lph (gph)	96.9 (25.6)
Fuel prime pump	Manual
Fuel filter	
Secondary	2 Microns @ 98% Efficiency
Primary	30 Microns
Water Separator	Yes
Recommended fuel	#2 Diesel

Lubrication

Lubricating System	
Туре	Full Pressure
Oil pan capacity, L (qt.)	27.0 (28.5)
Oil pan capacity with filter, L (qt.)	27.9 (29.5)
Oil filter: quantity, type	1, Cartridge
Oil cooler	Water-Cooled

Cooling


Radiator System	
Ambient temperature, °C (°F)	50 (122)
Engine jacket water capacity, L (gal.)	11.3 (3.0)
Radiator system capacity, including engine, L (gal.)	22 (5.8)
Engine jacket water flow, Lpm (gpm)	174 (46)
Heat rejected to cooling water at rated kW, dry exhaust, kW (Btu/min.)	65.7 (3740)
Heat rejected to air charge cooler at rated kW, dry exhaust, kW (Btu/min.)	27.1 (1540)
Water pump type	Centrifugal
Fan diameter, including blades, mm (in.)	660 (26)
Fan, kWm (HP)	7.7 (10.3)
Max. restriction of cooling air, intake and discharge side of radiator, kPa (in. H_2O)	0.125 (0.5)

Operation Requirements

Air Requirements	
Radiator-cooled cooling air, m ³ /min. (scfm)‡	226.5 (8000)
Combustion air, m ³ /min. (cfm)	12.7 (450)
Heat rejected to ambient air:	
Engine, kW (Btu/min.)	30.4 (1730)
Alternator, kW (Btu/min.)	13.5 (770)
\ddagger Air density = 1.20 kg/m ³ (0.075 lbm/ft ³)	

Fuel Consumption	
Diesel, Lph (gph) at % load	Standby Rating
100%	37.5 (9.9)
75%	31.0 (8.2)
50%	25.1 (6.6)
25%	16.2 (4.3)
Diesel, Lph (gph) at % load	Prime Rating
100%	34.1 (9.0)
75%	29.5 (7.8)
50%	22.8 (6.0)
25%	13.7 (3.6)

Controllers



Decision-Maker [™] 550 Controller

Audiovisual annunciation with NFPA 110 Level 1 capability. Programmable microprocessor logic and digital display features. Alternator safeguard circuit protection. 12- or 24-volt engine electrical system capability. Bemote start, remote annunciation, and remote communication ontion

Remote start, remote annunciation, and remote communication options. Refer to G6-46 for additional controller features and accessories.

	÷	T	ĺ
L			Ł

Decision-Maker[™] 3+, 16-Light Controller

Audiovisual annunciation with NFPA 110 Level 1 capability. Microprocessor logic, AC meters, and engine gauge features. 12- or 24-volt engine electrical system capability. Remote start, prime power, and remote annunciation options. Refer to G6-30 for additional controller features and accessories.

Additional Standard Features

- Alternator Protection (standard with 550 controller)
- Battery Rack and Cables
- Integral Vibration Isolation
- Oil Drain Extension
- Operation and Installation Literature

Available Options

Approvals and Listings

- CSA Approval
- IBC Seismic Certification
- UL 2200 Listing

Enclosed Unit

- Sound Enclosure (with enclosed critical silencer)
- Weather Enclosure (with enclosed critical silencer)
- U Weather Housing (with roof-mounted critical silencer)

Open Unit

- Exhaust Silencer, Critical (kit: PA-354809)
- Exhaust Silencer, Hospital (kit: PA-365349)
- Flexible Exhaust Connector, Stainless Steel

Fuel System

- Auxiliary Fuel Pump
- Flexible Fuel Lines
- Fuel Pressure Gauge
- Subbase Fuel Tanks
- Subbase Fuel Tank with Day Tank

Controller

- Common Failure Relay
- Communication Products and PC Software (550 controller only)
- Customer Connection
- Dry Contact (isolated alarm)
- Prime Power Switch (550 controller only)
- Remote Annunciator Panel
- Remote Audiovisual Alarm Panel
- Remote Emergency Stop
- Remote Mounting Cable
- Run Relay

Cooling System

- Block Heater
- (recommended for ambient temperatures below 0°C [32°F])
- Radiator Duct Flange

Electrical System

- Alternator Strip Heater
- Battery
- Battery Charger, Equalize/Float Type
- Battery Heater
- Line Circuit Breaker (NEMA type 1 enclosure)
- Line Circuit Breaker with Shunt Trip (NEMA type 1 enclosure)
- Safeguard Breaker (16-light controller)

Paralleling System

- Reactive Droop Compensator
- Voltage Adjust Control
- Voltage Regulator Relocation

Miscellaneous

- Air Cleaner, Heavy Duty
- Air Cleaner Restriction Indicator
- Crankcase Emissions Canister
- Engine Fluids (oil and coolent) Added
- Rated Power Factor Testing
- Rodent Guards
- Skid End Caps

Literature

- General Maintenance
- NFPA 110
- Overhaul
- Production

Warranty

- 2-Year Basic
- 2-Year Prime
- 5-Year Basic
- 5-Year Comprehensive
- 10-Year Major Components

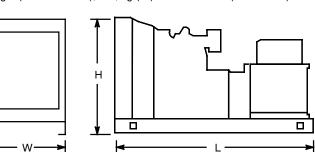
Other Options

Dimensions and Weights

Overall Size, L x W x H, mm (in.):

(110.24 x 40.94 x 60.55) Weight (radiator model), wet, kg (lb.): 1429-1497 (3150-3300)

2800 x 1040 x 1538



NOTE: This drawing is provided for reference only and should not be used for planning installation. Contact your local distributor for more detailed information.

DISTRIBUTED BY: