KOHLER POVVER SYSTEMS

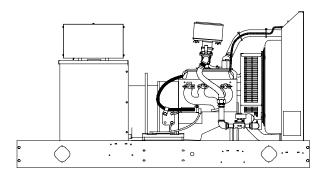
190-600 V

Gas



Ratings Range

		60 Hz	50 Hz
Standby:	kW	31-42	27-34
_	kVA	31-53	27-42
Prime:	kW	29-39	25-30
	kVA	29-49	25-37



Standard Features

- Kohler Co. provides one-source responsibility for the generating system and accessories.
- The generator set and its components are prototype-tested, factory-built, and production-tested.
- The 60 Hz generator set offers a UL 2200 listing.
- The generator set accepts rated load in one step.
- The 60 Hz generator set meets NFPA 110, Level 1, when equipped with the necessary accessories and installed per NFPA standards.
- A one-year limited warranty covers all systems and components.
 Two-, five-, and ten-year extended warranties are also available.
- Alternator features:
 - The unique Fast-Response[™] II excitation system delivers excellent voltage response and short circuit capability using a permanent magnet (PM)-excited alternator.
 - The brushless, rotating-field alternator has broadrange reconnectability.
- Other features:
 - A rugged industrial gas engine delivers rated power at 1800 rpm (60 Hz) and 1500 rpm (50 Hz).
 - Controllers are available for all applications. See controller features inside.
 - The electronic, isochronous governor incorporates an integrated drive-by-wire throttle body actuator delivering precise frequency regulation.

Generator Set Ratings

					Natur	al Gas			LP	Gas	
				130°C		105°C		130°C		105°C	
A14 4	\	DI-		Standby		Prime	•	Standby		Prime	
Alternator	Voltage	Ph	Hz	kW/kVA	Amps	kW/kVA	Amps	kW/kVA	Amps	kW/kVA	Amps
	120/208	3	60	38/48	132	35/44	121	38/48	132	35/44	121
	127/220	3	60	39/49	128	36/45	118	40/50	131	37/46	121
	120/240	3	60	37/46	111	34/43	102	37/46	111	34/43	102
	120/240	1	60	31/31	129	29/29	121	31/31	129	29/29	121
	139/240	3	60	39/49	117	36/45	108	42/53	126	39/49	117
	220/380	3	60	36/45	68	33/41	63	36/45	68	33/41	63
	277/480	3	60	39/49	58	36/45	55	42/53	63	39/49	59
4DED	347/600	3	60	39/49	47	36/45	43	42/53	51	39/49	47
4P5B	110/190	3	50	31/39	118	29/36	109	32/40	122	29/36	109
	115/200	3	50	31/39	111	29/36	104	33/41	118	29/36	104
	120/208	3	50	31/39	108	29/36	100	34/42	117	30/37	103
	110/220	3	50	31/39	102	29/36	94	32/40	105	29/36	94
	110/220	1	50	27/27	123	25/25	114	27/27	123	25/25	114
	220/380	3	50	31/39	59	29/36	55	32/40	61	29/36	55
	230/400	3	50	31/39	56	29/36	52	33/41	59	29/36	52
	240/416	3	50	31/39	54	29/36	49	34/42	58	30/37	51
4Q5	120/240	1	60	38/38	158	34/34	142	38/38	158	34/34	142
	110/220	1	50	30/30	136	27/27	123	32/32	145	29/29	132

RATINGS: All three-phase units are rated at 0.8 power factor. All single-phase units are rated at 1.0 power factor. Standby Ratings: Standby ratings apply to installations served by a reliable utility source. The standby rating is applicable to varying loads for the duration of a power outage. There is no overload capability for this rating. Ratings are in accordance with ISO-3046/1, BS 5514, AS 2789, and DIN 6271. Prime Power Ratings: Prime power ratings apply to installations where utility power is unavailable or unreliable. At varying load, the number of generator set operating hours is unlimited. A 10% overload capacity is available for one hour in twelve. Ratings are in accordance with ISO-3528/1, overload power in accordance with ISO-3046/1, BS 5514, AS 2789, and DIN 6271. For limited running time and base load ratings, consult the factory. Obtain the technical information bulletin (TIB-101) on ratings guidelines for the complete ratings definitions. The generator set manufacturer reserves the right to change the design or specifications without notice and without any obligation or liability whatsoever. GENERAL GUIDELINES FOR DERATION: Altitude: Derate 1.3% per 10° C (18°F) temperature above 25° C (77°F). Dual fuel engines are optimized to run on the primary fuel (natural gas) and, as a result, the LPG ratings may not be attained. For dual fuel engines, use the natural gas ratings for both the primary and secondary fuels.

Alternator Specifications

Specifications	Alternator
Manufacturer	Kohler
Type	4-Pole, Rotating-Field
Exciter type	Brushless, Permanent- Magnet
Leads: quantity, type	
4P5B	12, Reconnectable
4Q5	4, 110-120/220-240
Voltage regulator	Solid State, Volts/Hz
Insulation:	NEMA MG1
Material	Class H
Temperature rise	130°C, Standby
Bearing: quantity, type	1, Sealed
Coupling	Flexible Disc
Amortisseur windings	Full
Voltage regulation, no-load to full-load	
Permanent magnet (PM) alternator	±2% Average
550 controller (with 0.5% drift	
due to temperature variation)	3-Phase Sensing, ±0.25%
Unbalanced load capability	100% of Rated Standby
	Current
One-step load acceptance	100% of Rating
Peak motor starting kVA:	(35% dip for voltages below)
480 V, 380 V 4P5B (12 lead)	130 (60Hz), 90 (50Hz)
240 V, 220 V 4Q5 (4 lead)	95 (60Hz), 78 (50Hz)

- NEMA MG1, IEEE, and ANSI standards compliance for temperature rise and motor starting.
- Sustained short-circuit current of up to 300% of the rated current for up to 10 seconds.
- Sustained short-circuit current enabling downstream circuit breakers to trip without collapsing the alternator field.
- Self-ventilated and dripproof construction.
- Vacuum-impregnated windings with fungus-resistant epoxy varnish for dependability and long life.
- Superior voltage waveform from a two-thirds pitch stator and skewed rotor.
- Fast-Response[™] II brushless alternator with brushless exciter for excellent load response.

Application Data

Engine

Engine Specifications	60 Hz	50 Hz	
Manufacturer	General	Motors	
Engine: model, type	Industrial F		
	Vortec 4.3		
	Natural A	•	
Cylinder arrangement	V-	-	
Displacement, L (cu. in.)	4.3 (262)	
Bore and stroke, mm (in.)	101.6 x 88.4	(4.00 x 3.48)	
Compression ratio	9.0	5:1	
Piston speed, m/min. (ft./min.)	318 (1044)	265 (870)	
Main bearings: quantity, type	4, Ba	bbitt	
Rated rpm	1800	1500	
Max. power at rated rpm, kW (HP)	56 (75)	44.8 (60)	
Engine power at standby rating, kW (HP)			
Natural Gas	49.2 (66)	` '	
LP Gas	53.7 (72)	42.5 (57)	
Cylinder head material	Cast		
Piston type and material	High Silicor	ı Aluminum	
Crankshaft material	Nodula	ar Iron	
Valve (exhaust) material	Forged Steel		
Governor type	Electronic		
Frequency regulation, no-load to full-load	Isochronous		
Frequency regulation, steady state	±0.5%		
Frequency	Field-Co	nvertible	
Air cleaner type, all models	Di	y	

Exhaust

Exhaust System	60 Hz	50 Hz
Exhaust manifold type	D	ry
Exhaust flow at rated kW, m ³ /min. (cfm)	8.8 (310)	7.6 (270)
Exhaust temperature at rated kW, dry exhaust, °C (°F)	649 (1200)
Maximum allowable back pressure, kPa (in. Hg)	10.2	(3.0)
Exhaust outlet size at engine hookup, mm (in.)	76 (3.	0) OD

Engine Electrical

Engine Electrical System	60 Hz	50 Hz
Ignition system	Electronic, Distributor	
Battery charging alternator:		
Ground (negative/positive)	Nega	ative
Volts (DC)	1.	2
Ampere rating	70	
Starter motor rated voltage (DC)	12	
Battery, recommended cold cranking amps (CCA):		
Qty., rating for -18°C (0°F)	One, 630	
Battery voltage (DC)	1.	2

Fuel

Fuel System	60 Hz	50 Hz	
Fuel type	LP Gas or Natural Gas		
Fuel supply line inlet Natural gas/LPG fuel supply pressure, measured at the generator set fuel inlet downstream of any fuel system equipment accessories, kPa (in. H ₂ O)	1 NPTF		
Fuel Composition Limits *	Nat. Gas	LP Gas	

Fuel Composition Limits *	Nat. Gas	LP Gas
Methane, % by volume	90 min.	_
Ethane, % by volume	4.0 max.	_
Propane, % by volume	1.0 max.	85 min.
Propene, % by volume	0.1 max.	5.0 max.
C ₄ and higher, % by volume	0.3 max.	2.5 max.
Sulfur, ppm mass	25 r	max.
Lower heating value,		
kJ/m ³ (Btu/ft ³), min.	26.6 (890)	67.5 (2260)

* Fuels with other compositions may be acceptable. If your fuel is outside the listed specifications, contact your local distributor for further analysis and advice.

Application Data

Lubrication

Lubricating System	60 Hz	50 Hz	
Туре	Full Pressure		
Oil pan capacity, L (qt.)	4.3 (4.5)		
Oil pan capacity with filter, L (qt.)	5.7 (6.0)		
Oil filter: quantity, type	1, Cartridge		

Cooling

Radiator System	60 Hz	50 Hz
Ambient temperature, °C (°F) *	50 (122)	
Engine jacket water capacity, L (gal.)	6.8	(1.8)
Radiator system capacity, including		
engine, L (gal.)	19.7	(5.2)
Engine jacket water flow, Lpm (gpm)	106.0 (28)	87.1 (23)
Heat rejected to cooling water at rated		
kW, dry exhaust, kW (Btu/min.)	39.2 (2230)	33.9 (1930)
Water pump type	Centrifugal	
Fan diameter, including blades, mm (in.)	533 (21)	
Fan, kWm (HP)	3.0 (4.0)	1.7 (2.3)
Max. restriction of cooling air, intake and		
discharge side of radiator, kPa (in. H ₂ O)	0.125	5 (0.5)

 Weather housing with roof-mounted silencer and enclosure with enclosed silencer reduce ambient temperature capability by 5°C (9°F).

Remote Radiator System†	60 Hz	50 Hz
Exhaust manifold type	Dry	
Connection sizes:		
Water inlet, ID hose, mm (in.)	44.45	(1.75)
Water outlet, ID hose, mm (in.)	n (in.) 38.10 (1.50)	
Static head allowable		
above engine, kPa (ft. H ₂ O)	4.32 ((17.0)

† Contact your local distributor for cooling system options and specifications based on your specific requirements.

Operation Requirements

Air Requirements	60 Hz	50 Hz
Radiator-cooled cooling air,		
m³/min. (scfm)‡	142 (5000)	113 (4000)
Cooling air required for generator set		
when equipped with city water cooling or		
remote radiator, based on 14°C (25°F)		
rise and ambient temperature of 29°C		
(85°F), m ³ /min. (cfm)	82 (2900)	71 (2500)
Combustion air, m ³ /min. (cfm)	2.61 (92)	2.27 (80)
Heat rejected to ambient air:		
Engine, kW (Btu/min.)	16.0 (910)	13.0 (740)
Alternator, kW (Btu/min.)	6.3 (360)	6.2 (350)
‡ Air density = $1.20 \text{ kg/m}^3 (0.075 \text{ lbm/ft}^3)$		

Fuel Consumption	60 Hz	50 Hz	
Natural Gas, m ³ /hr. (cfh) at % load§	Standby Ratings		
100%	16.5 (584)	13.5 (477)	
75%	13.8 (486)	10.4 (367)	
50%	10.2 (360)	8.0 (281)	
25%	7.7 (272)	5.8 (206)	

Natural Gas, m ³ /hr. (cfh) at % load§	Prime Ratings	
100%	15.5 (548)	12.4 (437)
75%	12.8 (452)	9.7 (344)
50%	9.7 (344)	7.6 (267)
25%	7.5 (264)	5.7 (200)


LP Gas, m ³ /hr. (cfh) at % load	Standby Ratings		
100%	6.9 (242)	6.0 (211)	
75%	5.4 (191)	4.5 (158)	
50%	4.0 (141)	3.3 (116)	
25%	2.9 (101)	2.4 (83)	

LP Gas, m ³ /hr. (cfh) at % load	Prime Ratings		
100%	6.3 (223)	5.4 (192)	
75%	5.0 (177)	4.2 (147)	
50%	3.8 (134)	3.1 (110)	
25%	2.8 (98)	2.3 (80)	

§ Fuel consumption is based on 1015 Btu/standard cu. ft. natural gas. LP vapor conversion factors:

 $8.58 \text{ ft.}^3 = 1 \text{ lb.}$ $0.535 \text{ m}^3 = 1 \text{ kg.}$ $36.39 \text{ ft.}^3 = 1 \text{ gal.}$

Controllers

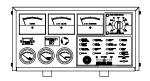


Decision-Maker™ 550 Controller

Audiovisual annunciation with NFPA 110 Level 1 capability. Programmable microprocessor logic and digital display features. Alternator safeguard circuit protection.

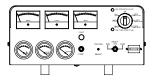
12- or 24-volt engine electrical system capability.

Remote start, remote annunciation, and remote communication options. Refer to G6-46 for additional controller features and accessories.



Decision-Maker™ 3+, 16-Light Controller

Audiovisual annunciation with NFPA 110 Level 1 capability. Microprocessor logic, AC meters, and engine gauge features. 12- or 24-volt engine electrical system capability. Remote start, prime power, and remote annunciation options. Refer to G6-30 for additional controller features and accessories.



Decision-Maker™ 1 Controller

Single-light annunciation and basic controls with NFPA capability. Relay logic, AC meters, and engine gauge features.

12-volt engine electrical system capability only.

Remote or automatic start options.

Refer to G6-29 for additional controller features and accessories.

Note: Not available with 600-volt alternator.

KOHLER CO., Kohler, Wisconsin 53044 USA Phone 920-565-3381, Fax 920-459-1646 For the nearest sales and service outlet in the US and Canada, phone 1-800-544-2444 KohlerPower.com

Kohler Power Systems Asia Pacific Headquarters 7 Jurong Pier Road Singapore 619159 Phone (65) 6264-6422, Fax (65) 6264-6455

Additional Standard Feat	itures
--------------------------	--------

- Alternator Protection (standard with 550 controller)
- Battery Rack and Cables
- Electronic, Isochronous Governor
- Gas Fuel System (includes fuel mixer, secondary gas regulator, gas solenoid valve, and flexible fuel line between the engine and the skid-mounted fuel system components)
- Integral Vibration Isolation
- Oil Drain Extension

Battery

Battery Heater

☐ Battery Charger, Equalize/Float Type

☐ Line Circuit Breaker (NEMA1 enclosure)

Line Circuit Breaker with Shunt Trip (NEMA1 enclosure) ☐ Safeguard Breaker (available with 16-light controller)

Operation and Installation Literature

_				_			
Ava	oila	h	A	rn	nti	n	e
AVC	1110		—	J	UП	u	3

Αv	ailable Options
$\bar{\Box}$	Approvals and Listings CSA Approval IBC Seismic Certification UL 2200 Listing
_	Enclosed Unit Sound Enclosure (with enclosed critical silencer) Weather Enclosure (with enclosed critical silencer) Weather Housing (with roof-mounted silencer)
_	Open Unit Exhaust Silencer, Critical (kits: PA-324468, PA-352663) Flexible Exhaust Connector, Stainless Steel
_	Fuel System Flexible Fuel Line (required when the generator set skid is spring mounted) Gas Filter Secondary Gas Solenoid Valve
	Controller (550 and 16-Light) Common Failure Relay Communication Products and PC Software (550 controller only) Customer Connection Dry Contact (isolated alarm) Engine Prealarm Sender Local Emergency Stop Prime Power Switch (550 controller only) Remote Annunciator Panel Remote Audiovisual Alarm Panel Remote Emergency Stop Remote Mounting Cable Run Relay
_ _ _	Cooling System Block Heater [recommended for ambient temperatures below 10°C (50°F)] City Water Cooling Radiator Duct Flange Remote Radiator Cooling
	Electrical System Alternator Strip Heater

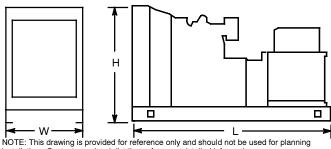
]]]		Air Cleaner Restrictor Indicator Engine Fluids (oil and coolant) Added Rated Power Factor Testing Rodent Guards
]]]	_	Literature General Maintenance NFPA 110 Overhaul Production
[] [5	Warranty 2-Year Basic 2-Year Prime 5-Year Basic 5-Year Comprehensive
]		Other Options
[
[=	
[

Dimensions and Weights

Miscellaneous

Overall Size, L x W x H, mm (in.):

Wide Skid 2200 x 1040 x 1172 (86.6 x 40.9 x 46.1) 2200 x 865 x 1172 (86.6 x 34.0 x 46.1) Narrow Skid Weight (radiator model), wet, kg (lb.): 565 (1246)



installation. Contact your local distributor for more detailed information

DISTRIBUTED BY:					